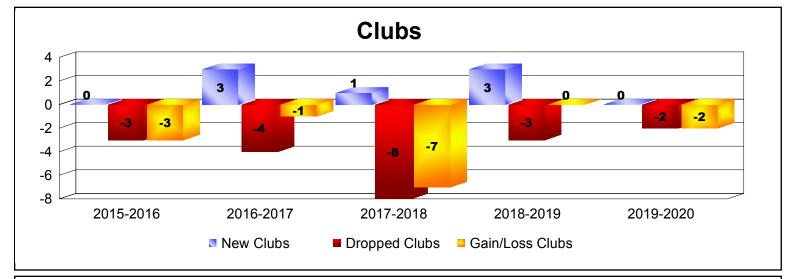
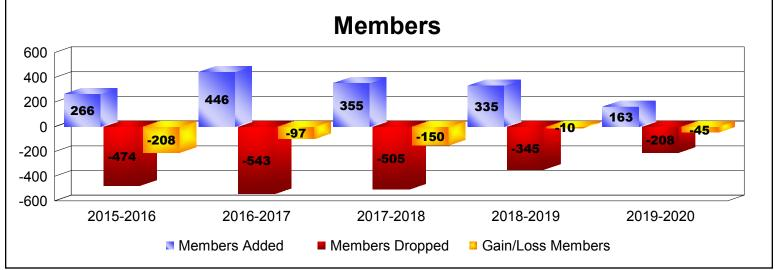
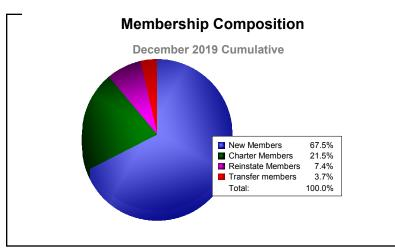
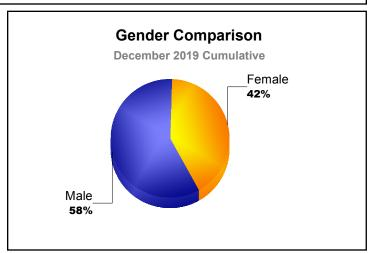
District 2 S4 As of December 2019 Cumulative

Year	New Clubs	Dropped Clubs	Gain/ Loss Clubs	New Members	Charter Members	Reinstate Members	Transfer Members	Total Member Added	Total Members Dropped	Gain/ Loss Members
2015-2016	0	-3	-3	237	5	7	17	266	-474	-208
2016-2017	3	-4	-1	320	82	18	26	446	-543	-97
2017-2018	1	-8	-7	236	82	17	20	355	-505	-150
2018-2019	3	-3	0	196	99	30	10	335	-345	-10
2019-2020	0	-2	-2	110	35	12	6	163	-208	-45
Average	1	-4	-3	220	61	17	16	313	-415	-102









MBR0065 Page 1 of 1 1/6/2020 4:31:16AM